

SETTING THE COURSE. ENABLING GROWTH.

WE LEVERAGE POTENTIAL BY INVESTING, DEVELOPING, REALISING

ROADSHOW LONDON & DUBLIN 1/2 FEBRUARY 2017

DISCLAIMER



THIS PRESENTATION ("THE PRESENTATION") AND ITS CONTENTS ARE CONFIDENTIAL AND ARE NOT FOR RELEASE, PUBLICATION OR DISTRIBUTION, IN WHOLE OR IN PART, DIRECTLY OR INDIRECTLY, IN, INTO OR FROM THE UNITED STATES OF AMERICA, CANADA, AUSTRALIA, JAPAN OR ANY JURISDICTION WHERE SUCH DISTRIBUTION IS UNLAWFUL, NOR TO U.S. PERSONS (AS SUCH TERM IS DEFINED FOR PURPOSES OF REGULATIONS, AS DEFINED BELOW, EXCEPT, IN EACH CASE, AS DESCRIBED BELOW.

This Presentation has been prepared by Deutsche Beteiligungs AG (the "Company") solely for informational purposes and has not been independently verified and no representation or warranty, express or implied, is made or given by or on behalf of the Company or any other party. Neither this Presentation nor any part or contents of it may be distributed, reproduced or used without the prior written consent of the Company.

This Presentation does not constitute or form part of, and should not be construed as, an offer or invitation to subscribe for or otherwise acquire any securities of the Company, nor should it or any part of it form the basis of, or be relied on in connection with, any investment decision with respect to the Company or any securities of the Company. This Presentation is an advertisement and not a prospectus for the purposes of the Prospectus Directive (as defined below). Any person considering the purchase of any securities of the Company must rely on its own independent assessment of the Company and the appropriateness for it of any investment in such securities. The securities of the Company have not been, and will not be, registered under the U.S. Securities Act of 1933, as amended (the "Securities Act"), or the securities laws of any state or other jurisdiction of the United States and may not be offered or sold within the United States, except pursuant to an available exemption from, or in a transaction not subject to, the registration requirements of the Securities Act. This Presentation is directed only at certain professional institutional investors and may not be viewed by anyone who does not meet the following qualifications. In order to be eligible to view this Presentation, you must be an authorized representative of a professional institutional investor and either (i) outside the United States, as defined in Regulation S ("Regulation S") under the Securities Act, or (ii) both (a) a "qualified institutional buyer" in accordance with Rule 144A under the Securities Act and (b) a "qualified purchaser" as defined in Section 2(a)(51) of the Investment Company Act of 1940, as amended. By accepting and viewing this information, you warrant that you meet the foregoing criteria.

In addition to the foregoing, each person who accepts this Presentation must be, and will be deemed to have represented that he or she is, a person: (i) who has professional experience in matters relating to investments being defined in Article 19(5) of the United Kingdom Financial Services and Markets Act 2000 (Financial Promotion) Order 2005 (as amended) (the "FPO"), (ii) who falls within Article 49(2)(a)-(d) of the FPO, (iii) who is outside the United Kingdom, or (iv) to whom an invitation or inducement to engage in an investment activity (within the meaning of section 21 of the United Kingdom Financial Services and Markets Act 2005) in connection with the issue or sale of any securities may otherwise be lawfully communicated or caused to be communicated (all such persons, "Relevant Persons"). In each Member State of the European Economic Area that has implemented the Prospectus Directive, this Presentation and any related documents are only directed at and may only be viewed or accessed by persons who are "Qualified Investors" within the meaning of Article 2(1)(e) of the Prospectus Directive. Any invitation, offer or agreement to subscribe, purchase or otherwise acquire any securities described herein may be engaged in only with Qualified Investors, and the information contained in this Presentation should not be acted or relied upon in any Member State of the EEA by persons who are not Qualified Investors. "Prospectus Directive" means Directive 2003/71/EC (and amendments thereto, including the 2010 PD Amending Directive, to the extent implemented in the Relevant Member State), and includes any relevant implementing measure in the Relevant Member State and the expression "2010 PD Amending Directive" means Directive 2010/73/EU.

Certain statements in this Presentation are forward-looking statements. By their nature, forward-looking statements are based upon assumptions and involve a number of risks and uncertainties that could cause actual results or events to differ materially from those expressed or implied by the forward-looking statements. These risks, uncertainties and assumptions could adversely affect the outcome and financial consequences, including to the company, its shares and its investors, of any plans, targets or projections described herein. You should therefore not place undue reliance on forward-looking statements. In addition, statements contained in this Presentation regarding past trends or events should not be taken as a representation that such trends or events will continue in the future

Certain financial data included in the presentation includes "non-IFRS financial measures", which may not be comparable to similarly titled measures presented by other companies and should not be construed as an alternative to financial measures determined in accordance with IFRS. You are cautioned not to place undue reliance on any non-IFRS financial measures or ratios included herein.

By receiving this Presentation, you agree to be bound by the foregoing limitations. Any failure to comply with these restrictions may constitute a violation of applicable securities laws. This Presentation does not constitute investment, legal, accounting, regulatory, taxation or other advice.

EXPERIENCED MANAGEMENT TEAM WITH 50 YEARS OF EXPERIENCE IN PRIVATE EQUITY





TORSTEN GREDE CEO

Joined DBAG in 1990 Member of the Board of Management since 2001

Strategy/ Business Development Investment Business Fund Investor Relations Corporate Communications Compliance/ ESG



DR ROLF SCHEFFELS

Joined DBAG in 1997 Member of the Board of Management since 2004

Investment Business
Investment Team Development



SUSANNE ZEIDLER CFO

Joined DBAG in 2012
Member of the Board of Management since 2012
Before: 25 years of professional experience in corporate finance and auditing
Board Member of LPEQ

Finance and Accounting
Stock-Market Investor Relations
Investment Controlling
Legal and Tax
Risk Management
Internal Audit
HR, IT, Organisation

WHY INVEST IN DBAG?





KEY INVESTMENT HIGHLIGHTS

MARKET POSITION

The market leader in German midmarket Private Equity ...

TRACK RECORD

... and delivering strong returns through market cycles.

MARKET ACCESS

... with unique access to "Hidden Champions" of the German "Mittelstand"...

INTEGRATED BUSINESS MODEL

... creating value for shareholders through Private Equity Investments and Fund Investment Services ...



Market Position

Market Access

Integrated Business Model

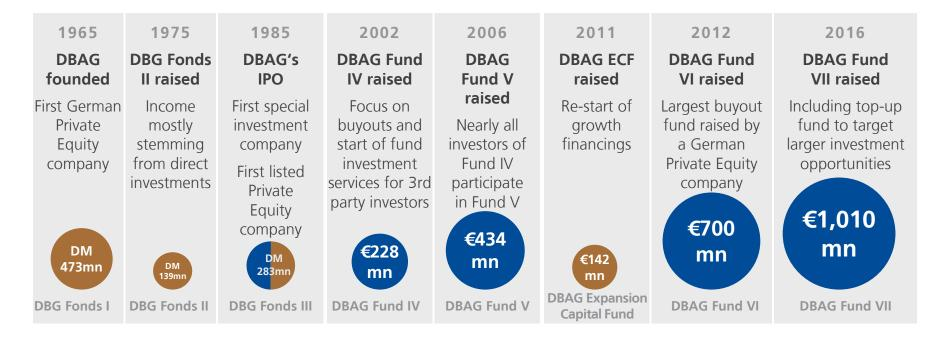
Track Record

DBAG, A PIONEER IN GERMAN PRIVATE EQUITY FOR MORE THAN FIVE DECADES



More than 300 Private Equity investments in German Mittelstand companies since 1965 39 MBOs and 19 growth financings within the past 20 years

Thereof 24 MBOs and 11 growth financings exited, with an weighted average capital multiple of 2.7x and 2.5x, respectively



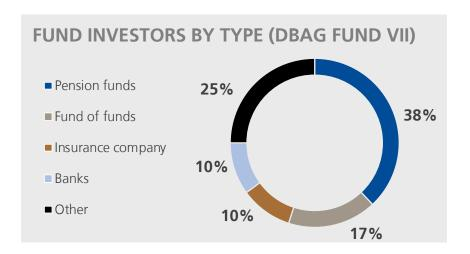
RECURRING FUND INVESTORS STRONGLY VALIDATE THE EFFORTS OF DBAG

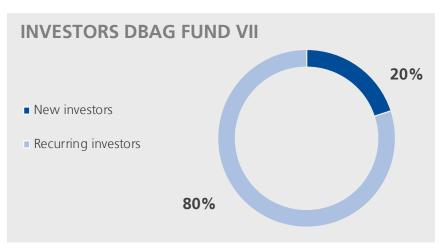


DBAG Fund VII is the largest fund with focus on investments in Germany by a German Private Equity company

Fundraising completed within 3 months

High quality fund investors committed on terms attractive to DBAG





LARGEST INVESTMENT TEAM FOR PRIVATE EQUITY INVESTMENTS IN GERMANY



Investment team of 25 professionals

- with more than 250 years of aggregated Private Equity experience
- two managing partners and ten directors with the firm for an average of 15 years

Strong commitment through coinvestment by senior team members

"Executive Circle" consisting of experienced group of 76 industrial partners and senior advisers





Market Position

Market Access

Integrated Business Model

Track Record

GERMAN "MITTELSTAND": AN ATTRACTIVE MARKET FOR PRIVATE EQUITY






GERMANY

4th largest economy in terms of 2015 GDP

Stable, innovative and growing macro-economic outlook

GDP growth of 2.4% (CAGR) from 2000 to 2015



INDUSTRIAL SECTOR

Backbone of Germany's export oriented economy

in % of 2015 GDP

• Germany: 31%

• France: 25%

• Italy: 24%

• UK: 21%

• US: 21%)



"MITTELSTAND"

Ca. 10,000 companies, including many
"Hidden Champions"
(i.e. mainly top 1 to 3 globally in their sectors)

Family-owned Focus on niche markets Operating globally

STRONG PLATFORM TO PROVIDE SUPERIOR ACCESS TO GERMAN "MITTELSTAND"



DBAG brand

- Excellent reputation
- "Partner of choice" for family owners and management teams

One-stop shop

- Growth financings and MBOs:
 Private Equity solutions for different financing situations / ownership models
- Broad market approach

Focus on manufacturing sector and B2B services (DBAG's "core sectors")

 Sector mix mirrors industrial focus of German "Mittelstand"





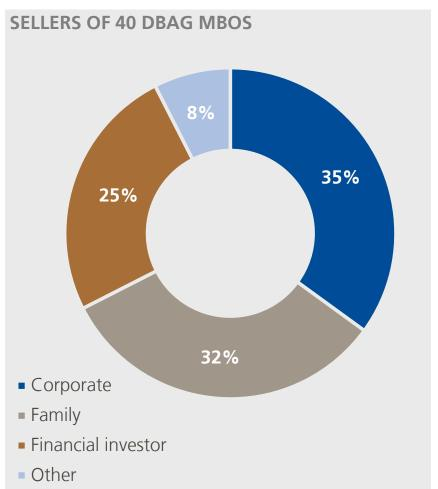




PROPORTION OF DEALS WITH FAMILY OWNERS SIGNIFICANTLY ABOVE MARKET









Market Position

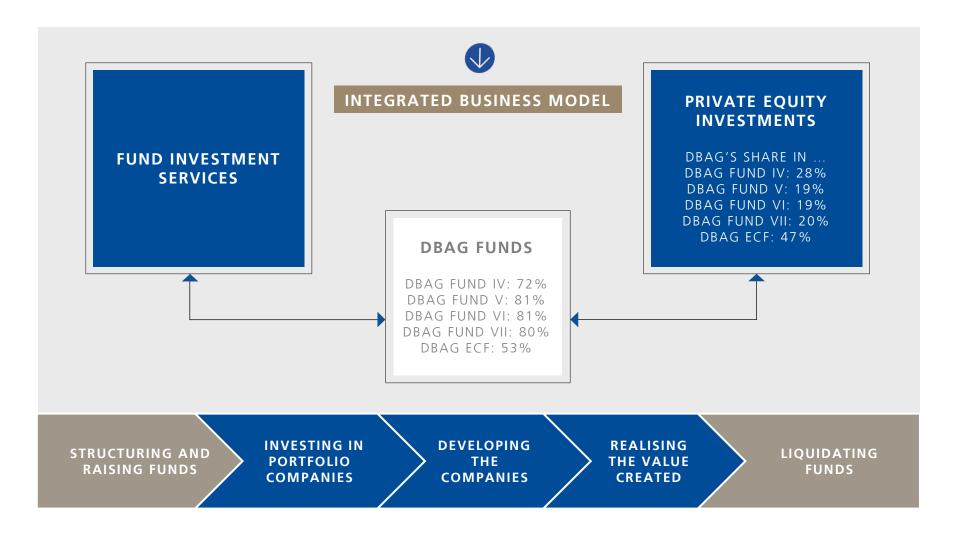
Market Access

Integrated Business Model

Track Record

DBAG CREATES VALUE FOR SHAREHOLDERS THROUGH TWO BUSINESS LINES





THE DBAG PORTFOLIO* OF 24 COMPANIES IS INCLUDED IN THREE DBAG FUNDS...





Changes since the period end:

- DBAG Fund VI: Braun MBO completed
- Grohmann Engineering: sale completed

^{*}as of 31 December 2016, end of first quarter 2016/2017

...HAS BROAD EXPOSURE IN DIFFERENT SECTORS WHILE MINIMIZING RISKS...



Four DBAG core sectors



Mechanical and plant engineering: 32% of portfolio value



Industrial components: 19% of portfolio value



Industrial services: 9% of portfolio value



Automotive suppliers: 17% of portfolio value

Other sectors



... to which the DBAG platform enables special access: 23% of portfolio value

as of 31 December 2016, end of first quarter 2016/2017

...AND IS WELL BALANCES WITH REGARD TO FAIR VALUE



Portfolio value of €326.4mn, corresponds to 1.7x the original transaction value

- 96.6% of which is attributable to 24 portfolio companies
- Residual amount (3.4%) contains investments in two externally managed international buy-out funds and reps and warranties etc. from former investments















•

Top 1-5: 40%

Top 6-10: 22%


Top 11-15: 18%

Top 16-24: 16%

as of 31 December 2016, end of first quarter 2016/2017


DBAG CREATES VALUE FOR SHAREHOLDERS THROUGH TWO BUSINESS LINES





INVESTING: PROVEN INVESTMENT PROCESS – SOUND BASIS TO DEVELOP COMPANIES







DEVELOPING: BROETJE-AUTOMATION – EXIT DELIVERING TOP PERFORMANCE (1/2)





Entry in March 2012 at 4.5x EV/EBITDA

- Interest of 19% acquired, a further 78% held by DBAG Fund V
- €5.6mn invested from DBAG's balance sheet

Divestment in August 2016: Trade sale to Shanghai Electric at 8.0x EV/EBITDA

Invested capital more than quadrupled

- Gross IRR: 36%
- Value appreciation reflects successful implementation of a development process, resulting in EBITDA expansion and sale to strategic buyer

DEVELOPING: BROETJE-AUTOMATION – EXIT DELIVERING TOP PERFORMANCE (2/2)



Management and governance

- Two DBAG "Executive Circle" members and MBO director joined as non-executive board members
- Comprehensive compliance and ESG standards implemented


Strategic positioning

- Sales subsidiary in China
- Add-on acquisitions to broaden product portfolio
- Strengthening of after-market business through acquisition of four smaller service businesses

Operational improvement

- Reorganisation of value chain and outsourcing of production, focussing completely on design, assembly and service
- Newly designed state-of-the-art production site







Revenue share of service business increased by



35%
EBITDA
increase

400 Staff added



REALISING THE VALUE: SUPERIOR INVESTMENT RETURNS – WEIGHTED AVERAGE CAPITAL MULTIPLE OF 2.7x

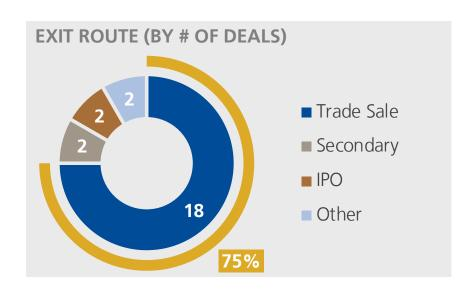


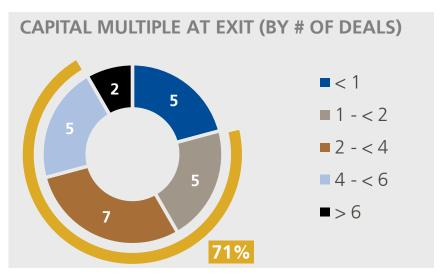
24 of 39 MBOs exited since inception of buyout business 20 years ago

- Average holding period of 4.7 years
- Average capital multiple of 2.7x

DBAG's portfolio companies typically attractive to strategic investors

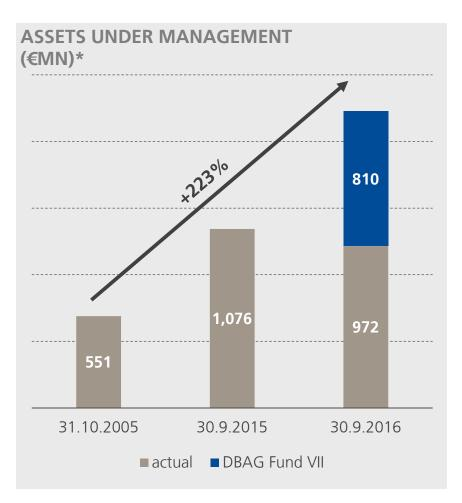
- Uplift on fair value (LTM) of 21% (average) and 8% (median), all weighted by fair value
- Large spread as uplift strongly depends on strategic fit with individual buyer

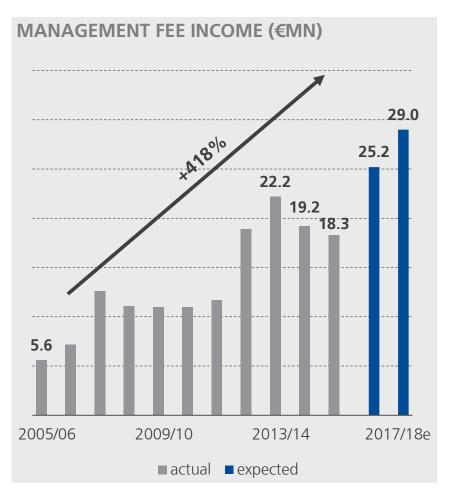




STEEP INCREASE IN ASSETS UNDER MANAGEMENT AND MANAGEMENT FEE INCOME







^{*} Managed and advised assets, "Assets under Management" (AuM),: invested capital of DBAG and the funds, callable capital commitments of funds and free financial resources of DBAG; DBAG's co-investment commitments are not included



Market Position

Market Access

Integrated Business Model

Track Record

AVERAGE TOTAL SHAREHOLDER RETURN OF 13.6 PERCENT OVER TEN YEARS



Average share price appreciation of 5.5 percent annually – value contribution largely from dividends

TOTAL SHAREHOLDER RETURN (%)

1 OCTOBER 2006 TO 30 SEPTEMBER 2016, INDEX: 1 OCTOBER 2006 = 100%



NEW DIVIDEND POLICY FEATURING STABLE DIVIDEND



New dividend policy:

- Differentiating between a base and surplus dividend discontinued
- Stable dividend will no longer be determined by profitable exits
- Dividend to increase whenever possible

Consistency facilitates dividend expectations

Attractive dividend yield targeted

Transparent and thereby even more shareholder-friendly

DIVIDEND
RECOMMENDATION
FOR 2015/2016

•

1.20
EUROS PER SHARE

PERCENT DIVIDEND
YIELD*

^{*} Based on average Xetra closing rate for DBAG shares in financial year 2015/2016





2015/2016 FINANCIAL YEAR AT A GLANCE: FORECAST REACHED OR, IN PART, EXCEEDED



	Actual 2014/2015* Forecast (Dec. 2015)		Actual 2015/2016	
Net income	€27.0mn	On comparable basis significantly in excess of prior year*	€50.2mn	
Return on equity per share	10%, with cost of equity at 5.0%	Significantly in excess of cost of equity	16.0% with cost of equity at 4.7%	
Result of investment activity	€29.2mn	On comparable basis significantly in excess of prior year*	€60.1mn	
Fee income from fund management and advisory services	€19.2mn	Slightly below prior year*	€18.3mn	
Net expenses	€21.3mn	Significantly in excess of prior year*	€-28.5mn, thereof €2.9mn unscheduled	
Financial resources	€58.3mn	Significantly below prior year	€78.6mn, thereof €37.2mn from unplanned capital increase	

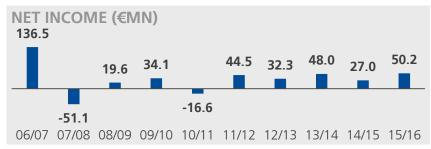
"Comparable basis": without net gains on disposals (net of carried interest)

^{*} Truncated eleven-month financial year 2014/2015

KEY P&L FIGURES: PROFITABLE IN THE SHORT AND LONG TERM



(€mn)	2013/2014	2014/2015*	2015/2016
Net result of investment activity	50.7	29.2	60.1
Fee income from fund management and advisory services	22.2	19.2	18.3
Other income / expenses	-24.5	-21.3	-28.5
EBIT	48.2	26.8	50.5
EBT	48.4	27.1	50.0
Net income	48.0	27.0	50.2







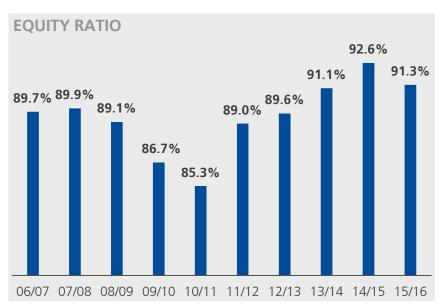
^{*} Truncated eleven-month financial year 2014/2015

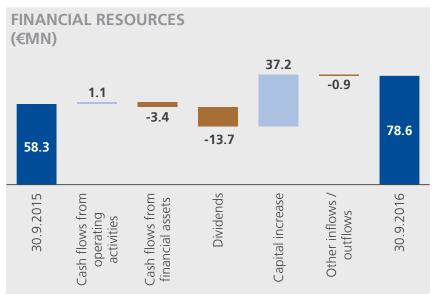
SOLID BALANCE SHEET



(€mn)	31.10.2014	30.9.2015	30.9.2016
Financial assets	163.4	247.7	305.8
Other assets	28.5	21.2	20.3
Financial resources*	140.7	58.3	78.6
Total	332.6	327.2	404.6

(€mn)	31.10.2014	30.9.2015	30.9.2016
Equity	303.0	303.1	369.6
Non current liabilities	9.7	8.9	15.7
Current liabilities	19.8	15.1	19.4
Total	332.6	327.2	404.6





^{*} Financial resources contain line items "Cash and cash equivalents", "Long-term securities" and "Short-term securities"

SEGMENTAL BUSINESS PERFORMANCE: PRIVATE-EQUITY-INVESTMENTS



(€mn)	2014/2015*	2015/2016
Net result of investment activity	29.2	60.1
Other income/expenses	-4.3	-7.1
Segment net income before taxes	24.9	53.1

(€mn)	30.9.2015	30.9.2016
Financial assets incl. loans and receivables	250.2	308.5
Financial resources	58.3	78.6
Bank liabilities	0.0	0.0
Net asset value	308.5	387.1

Good overall performance of portfolio companies

Positive stock-market effect

Net expenses under "Other income/expenses" increased due to non-regularly recurring costs

	1	L
Credit line	0.0	50.0
Available liquidity	58.3	128.6
Co-investment commitments	110.7	278.2

58.3

Financial resources

78.6

^{*} Truncated eleven-month financial year 2014/2015

SEGMENTAL BUSINESS PERFORMANCE: FUND INVESTMENT SERVICES



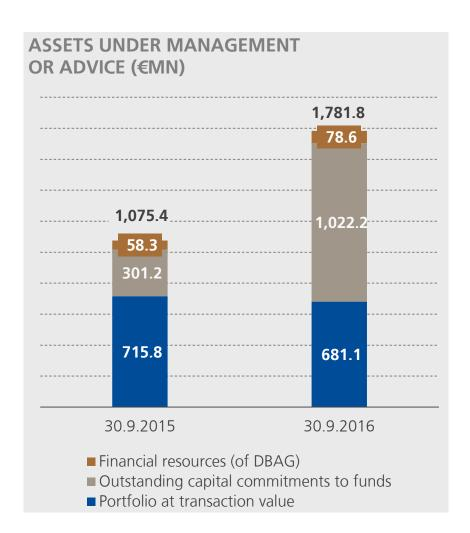
(€mn)	2014/2015*	2015/2016
Fee income from fund management and advisory services	20.5	19.5
Other income/expenses	-18.3	-22.6
Segment net income before taxes	2.2	-3.0

Lower fee income, as expected

- Management of DBG Fonds I ended
- Lower basis for DBAG Fund V

Higher other operating expenses

- Launch of DBAG Fund VII
- Further development of DBAG corporate structure
- Higher variable remuneration



^{*} Truncated eleven-month financial year 2014/2015

OUTLOOK: 2016/2017 NET INCOME ON COMPARABLE BASIS MODERATELY BELOW PREVIOUS YEAR



Actual 2015/2016

Projected 2016/2017

Net income	€50.2mn, Moderately lower than prio on comparable basis	
Return on equity per share	16.0% with cost of equity of 4.7%	Significantly in excess of cost of equity
Result of investment activity	€60.1mn, thereof €5.8mn gains on disposals	Significantly lower than prior year
Fee income from fund management and advisory services	€18.3mn	Significantly in excess of prior year
Net expenses	€-28.5mn, thereof €2.9mn unscheduled	Slightly higher
Financial resources	€78.6mn, thereof €37.2mn from unplanned capital increase	Slightly higher
Annual profit DBAG, based on HGB	€2.2mn	Significantly higher than prior year

Data "on comparable basis", i.e. not including contributions from disposals ("gains on disposals" net, i.e. net of carried interest) and stock market effects (assumption: multiples unchanged at year end compared to outset of FY)

"slight": +/- 0 to 10% "moderate": +/- 10 to 20% "significant": > 20%

SUCCESSFUL MBOS: AVERAGE WEIGHTED CAPITAL MULTIPLE OF 2.7X



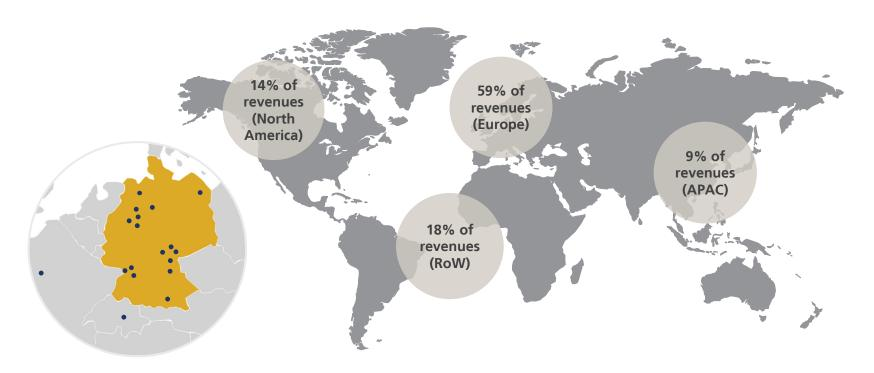
Company	Invested	Divested	Holding period (years)	Exit route	Capital Multiple
Broetje Automation GmbH	Mar 12	Oct 16	4.7	Trade Sale	4.0x
Clyde Bergemann Power Group	May 05	Apr 16	11.1	Trade Sale	0.2x
Spheros GmbH	Dec 11	Mar 16	4.3	Trade Sale	2.5x
Homag Group AG	Feb 07	Oct 14	7.7	IPO / Trade Sale	2.8x
Coveright Surfaces GmbH	Jun 03	Jan 13	9.6	Trade Sale	1.2x
ICTS Europe B.V.	Mar 08	Dec 12	4.8	Write off	0.0x
Coperion GmbH	Jul 07	Nov 12	5.3	Trade Sale	4.2x
Preh GmbH	Oct 03	Jun 11	7.7	Trade Sale	3.1x
Heim & Haus GmbH	Sep 06	Mar 11	4.5	Buy Back	1.9x
MCE AG	Apr 07	Oct 09	2.5	Trade Sale	4.1x
Lewa GmbH	Oct 05	Aug 09	3.8	Trade Sale	7.3x
AkSys GmbH	Nov 01	Oct 08	6.9	Trade Sale	0.1x
DS Technologie GmbH	Jul 98	Oct 07	9.3	Trade Sale	1.3x
HT Engineering GmbH	Jun 02	Jun 06	4.0	Trade Sale	6.2x
Zapf GmbH	Nov 99	Apr 06	6.4	Trade Sale	0.1x
Otto Sauer Achsenfabrik GmbH	Feb 04	Mar 06	2.1	Secondary Buyout	4.1x
Babcock Borsig Service GmbH	Nov 03	Apr 05	1.4	Trade Sale	5.8x
Andritz AG	Dec 99	Jun 03	3.5	IPO	2.0x
Edscha AG	Oct 00	Nov 02	2.1	Secondary Buyout	1.8x
Euvita KG	Jul 97	Jul 00	3.0	Trade Sale	0.9x
GAH AG	Jul 98	Jul 00	2.0	Trade Sale	3.7x
Sebaldus GmbH	Aug 97	Dec 99	2.3	Trade Sale	3.5x
Libro AG	Feb 97	Oct 99	2.7	Trade Sale	1.6x
Schoeller & Hoesch KG	May 97	Nov 98	1.5	Trade Sale	2.6x
Average			4.7		2.7x

THE DBAG PORTFOLIO IS NATIONALLY ROOTED AND GLOBALLY ACTIVE



Portfolio companies with internationally successful business models

- More than 90% of the portfolio companies are located in Germany; 70% of the portfolio companies operate globally
- Combined turnover of €3.2bn generated from more than 100 countries



CASE STUDY SPHEROS: SECONDARY BUYOUT TURNED INTO AN ATTRACTIVE TARGET FOR STRATEGIC INVESTOR (1/2)





Start of investment in December 2011 at 7.4x EV/EBITDA

- Interest of 15.7% acquired, a further
 63.0% held by DBAG Fund V
- €13.9mn invested from DBAG's balance sheet

Divestment in March 2016: Trade sale to Valeo at 11.0x EV/EBITDA

Invested capital more than doubled

- Gross multiple 2.5x
- Gross IRR 24%
- Value appreciation reflects successful implementation of a development process, resulting in EBITDA expansion and sale to strategic buyer

CASE STUDY SPHEROS: SECONDARY BUYOUT TURNED INTO AN ATTRACTIVE TARGET FOR STRATEGIC INVESTOR (2/2)



Management and governance

- DBAG's Industrial Partner Automotive, Senior Advisor (former CEO of a former DBAG portfolio company with automotive background) and a MBO director joined as non-executive board members
- Compliance system and ESG standards substantially improved

Strategic positioning

- Internationalisation further developed: Add-on acquisition to penetrate North American market
- Product portfolio: Launch of electronics business with own business unit
- Set-up of dedicated business unit for aftermarket business

Operational improvement

- Cost structure: Reorganisation of operations
- Re-engineering of product generation with improved margins

€30mn
revenue
increase
through addon





Already double digit EBITDA margin improved by 2%




45% increase in revenues 2012-2015

350 more staff



CASE STUDY INEXIO: CREATING VALUE THROUGH GROWTH FINANCING (1/2)





Start of investment in May 2013 at EV/EBITDA of 8.6x

- Interest of 7% acquired, a further 9% held by DBAG Expansion Capital Fund
- €5.5mn invested from DBAG's balance sheet

Warburg Pincus as new shareholder entering through buyout of existing shareholders and capital increase valuing the company at EV/EBITDA of 12.0x

 DBAG taking part in capital increase injecting € 4.9mn, stable interest

CASE STUDY INEXIO: CREATING VALUE THROUGH GROWTH FINANCING (2/2)



Management and governance

- DBAG ECF director joined as non-executive member
- Initiated improvement of compliance system and ESG standards
- Assisted in evaluating add-on acquisitions

Strategic positioning

- Rapid roll-out of proven business model through strengthening of sales and marketing and expansion of own fibre-optic network infrastructure in rural areas
- Two add-on acquisitions completed in 2013 and 2014
- Introduction of new products (i.e. fibre to the home)

Operational improvement

Implementation of further controlling tools/ KPIs

32%CAGR in revenues since 2013









21%
CAGR in earnings expected until 2021





STRONG PLATFORM FOR MID-MARKET INVESTMENTS



DBAG Fund VII expands offering:

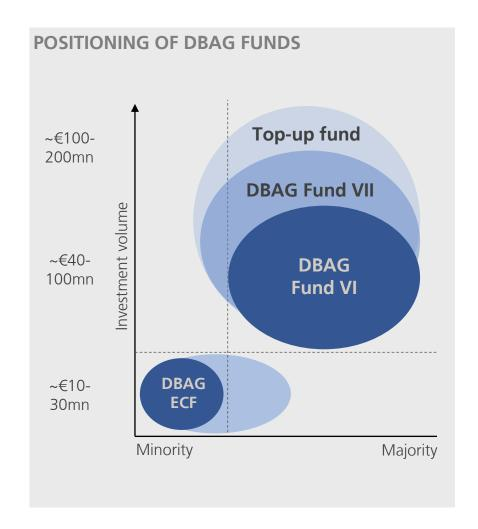
- Top-up fund enables higher investments in MBOs
- Smaller MBOs now also with DBAG ECF

Management buyouts: €1.7bn of AuM

- Majority investments
- Companies with revenues of €50mn to 500mn

Growth financings: €120mn of AuM

- Minority investments
- Companies with revenues of over €15mn



DBAG PORTFOLIO (31.12.2016)



	Company (alphabetically ordered)	Investment DBAG (cost, €mn)	Equity share DBAG (%)	Additional equity share DBAG Fund (%)	Business
M//// cleanpart	Cleanpart Group GmbH	11.2	18.0	76.7	Industrial services for the semi- conductor industry
DNSNET Anschluss Zukunft.	DNS:NET GmbH	5.0	14.9	20.8	Telecommunications and IT services
FDG	FDG Group	2.2	15.5	61.9	Category manager for retail
FormelD	Formel D GmbH	3.6	17.7	70.8	Services for the automotive industry
FRIMO	Frimo Group GmbH	14.8	13.5	57.6	Tools and plants for plastic components
Gienanth	Gienanth GmbH	6.9	16.0	68.0	Iron foundry for hand-moulded and automated machine- moulded castings
GROHMANN ENGINEERING	Grohmann Engineering GmbH*	2.1	24.0	n. a.	Plants for industrial automation
HEYTEX*	Heytex Bramsche GmbH	6.3	16.8	67.1	Manufacturer of textile print media and technical textiles

^{*} Sale agreed in November 2016

DBAG PORTFOLIO (31.12.2016)



	Company (alphabetically ordered)	Investment DBAG (cost, €mn)	Equity share DBAG (%)	Additional equity share DBAG Fund (%)	Business
CONNECTING YOUR BUSINESS	inexio KGaA	5.5	6.9	9.6	Telecommunications and IT services
inflana	Infiana Group GmbH	11.5	17.4	74.1	Finisher of plastic-based release liners and specialised films
HOLDING	JCK Holding GmbH Textil KG	8.8	9.5	6.5	Marketer of textiles
mageba	mageba AG	6.6	19.8	21.8	Products and services for the infrastructure and building sectors
novopress	Novopress KG	2.3	19.0	21.0	Tool systems for the sanitary, electronic and construction industry
• OECHSLER	Oechsler AG	11.1	8.4	11.6	Plastics engineering for the automotive industry
Pfaudler Pf Defining the standard	Pfaudler Group	12.2	18.3	77.8	Mechanical engineering company for the processing industry
PSS	Plant Systems & Services PSS GmbH	2.3	20.5	28.6	Services to the energy and process industries

DBAG PORTFOLIO (31.12.2016)



	Company (alphabetically ordered)	Investment DBAG (cost, €mn)	Equity share DBAG (%)	Additional equity share DBAG Fund (%)	Business
POLYTECH health & aesthetics	Polytech Health & Aesthetics GmbH	12.4	17.6	75.1	Silicone implants
ProXES	ProXES GmbH	7.5	18.6	74.6	Machines and process lines for the food industry
Rheinhold & Mahla	R&M International GmbH	6.7	15.7	17.3	Interior outfitting for ships and marine installations
ROMACO (S)	Romaco GmbH	9.9	18.7	74.6	Machines and plants for packaging technology
Schülerhilfe Das Original. Seit 1974.	Schülerhilfe GmbH	2.5	15.3	65.4	Education and tutoring services
Silbitz Group	Silbitz Group GmbH	7.9	16.5	70.5	Iron foundry for hand-moulded and automated machine- moulded castings
Tel io	Telio Group	12.2	14.9	63.4	Communications and media systems for correctional facilities
	Unser Heimatbäcker GmbH	10.1	12.6	53.7	Bakery chain

CLEANPART INVESTMENT OVERVIEW



Business:


- Cleaning, coating and maintenance service provider for the semiconductor, healthcare and other related industries with 14 own servicing facilities located in close proximity to major customers in Europe and the US
- #1 player in Europe, #3 in the US
- Headquartered in Asperg (Germany)

Ownership summary:

- Initial investment date: April 2015
- Investment share: 18.0% DBAG (€11.2mn)

Transaction:

MBO alongside DBAG Fund VI



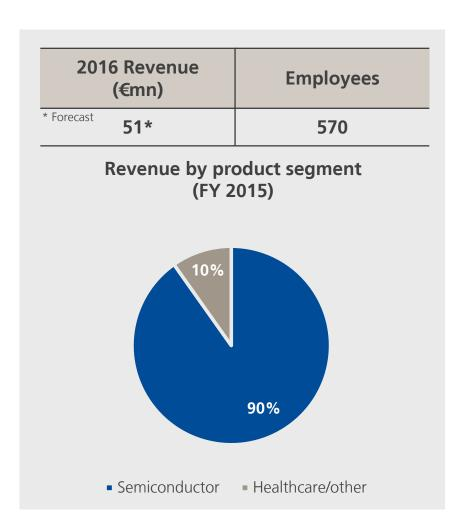
CLEANPART INVESTMENT CASE & COMPANY DEVELOPMENT



Investment case:

- Solid core business with exposure to attractive end-markets
- Growth opportunities in healthcare segment
- Explore add-on opportunities

- Restrained growth in the US more than compensated by higher-than-forecast development in Germany
- The healthcare segment is marked by a positive development



FDG INVESTMENT OVERVIEW



Business:

- Category manager and supplier of slowmoving non-food consumer goods for the retailing sector
- #2 in France
- Headquartered in Orly (France)

Ownership summary:

- Initial investment date: June 2010
- Investment share: 15.5% DBAG (€2.2mn)

- Family succession
- MBO alongside DBAG Fund V



FDG INVESTMENT CASE & COMPANY DEVELOPMENT

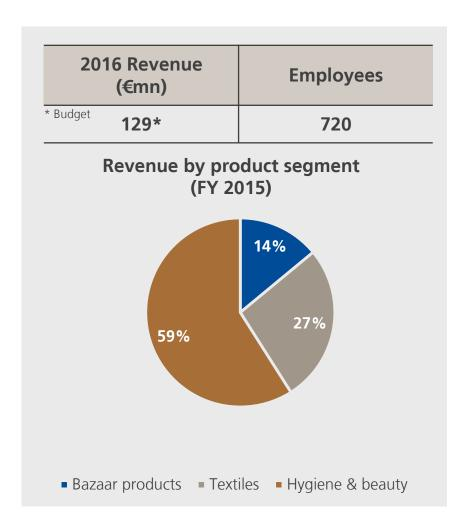


Investment case:

- Growth from new products and clients
- Achieve further operational improvements
- Explore further add-on opportunities

Development:

 FDG continues to perform well despite challenging consumer sentiment in France



FORMEL D INVESTMENT OVERVIEW




Business:

- Provider of support services around the production process in the automotive industry, focus on services that address quality issues
- One of the leading service providers globally
- Headquartered in Troisdorf (Germany)

Ownership summary:

- Initial investment date: May 2013
- Investment share: 17.7% DBAG (€3.6mn)

- Family succession
- MBO alongside DBAG Fund V



FORMEL D INVESTMENT CASE & COMPANY DEVELOPMENT

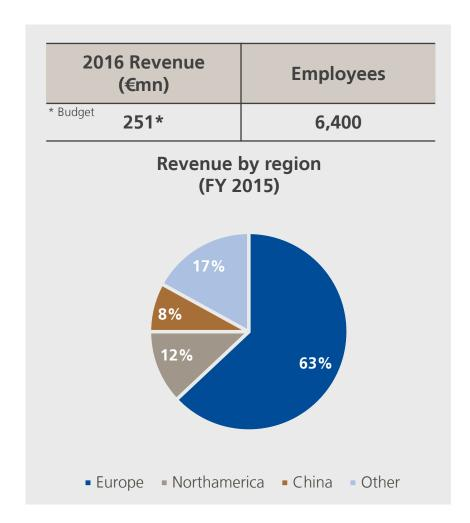


Investment case:

- Support of management succession issues
- Implementation of a global finance and reporting structure
- Expansion of the business with existing customers
- Further internationalisation with focus on China and US
- Growth with new services

Development:

 Positive business trend in first half of year in its core markets of Germany, China and the US



FRIMO INVESTMENT OVERVIEW



Business:

- Leading manufacturer of customised machines & tools for quality interior automotive parts
- Headquartered in Lotte (Germany)

Ownership summary:

- Initial investment date: November 2016
- Investment share: 13.5% DBAG (€14.8mn)

- Family succession
- MBO alongside DBAG Fund VI



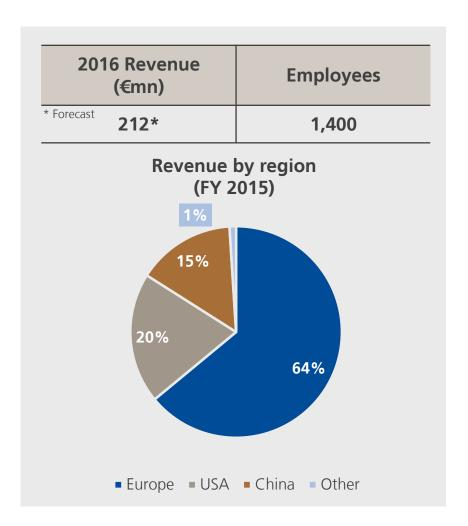
FRIMO INVESTMENT CASE & COMPANY DEVELOPMENT



Investment case:

- Expansion of the business in existing markets
- Growth with service and spare parts business
- Accelerate growth by add-on acquisitions

- Strong market position in Europe and North America
- Global presence due to broad product range and state-of-the-art technologies



GIENANTH INVESTMENT OVERVIEW



Business:

- Market leader in complex iron castings, operating two iron foundries in Eisenberg and Fronberg, employing two technologies:
 - Hand moulding for small volume production of large engine blocks for industrial applications
 - Machine moulding for large volume production of driveline parts for the automotive industry
- Headquartered in Eisenberg (Germany)

Ownership summary:

- Initial investment date: March 2015
- Investment share: 16.0% DBAG (€6.9mn)

Transaction:

 Secondary buyout from trusteeship alongside DBAG Fund VI



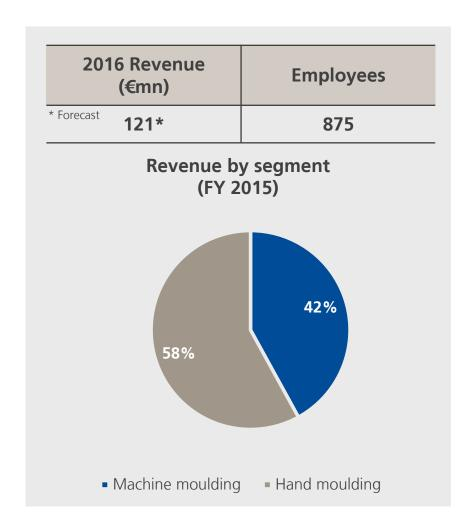
GIENANTH INVESTMENT CASE & COMPANY DEVELOPMENT



Investment case:

- Solid presence in an attractive industry
- Achieve further operational improvements
- Explore add-on opportunities

- Current trading continues to be affected by weakened markets for large motor blocks
- Low oil prices and trouble spots in Near
 East, Africa and Ukraine and weakness in
 Brazil and China are dampening demand
- Revenue and earnings remain below budget and previous-year levels



HEYTEX BRAMSCHE GMBH INVESTMENT OVERVIEW



Business:

- Manufacturer of technical textiles for advertising banners, as well as industrial and military applications
- Leading market position in various industries in Europe and North America
- Headquartered in Bramsche (Germany)

Ownership summary:

- Initial investment date: December 2012
- Investment share: 16.8% DBAG (€6.3mn)

- Secondary buyout
- MBO alongside DBAG Fund V



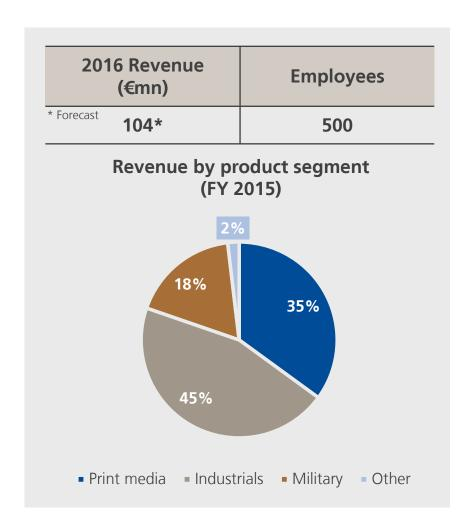
HEYTEX BRAMSCHE GMBH INVESTMENT CASE & COMPANY DEVELOPMENT



Investment case:

- Sales expansion by strengthening and further internationalising sales force
- Market entry US
- New products
- Operational improvements

- Performance in 2016 expected to be below budget
- Excellent cash conversion
- Capex required to extend production capacity for newly launched products to be financed from the cash flow of the company



INEXIO INVESTMENT OVERVIEW



Business:

- Provider of fibre-broadband internet and telephone access in rural parts of Southern Germany
- Headquartered in Saarlouis (Germany)

Ownership summary:

- Initial investment date: May 2013
- Investment share: 6.9% DBAG (€5.5mn)

Transaction:

 Expansion capital investment alongside DBAG ECF



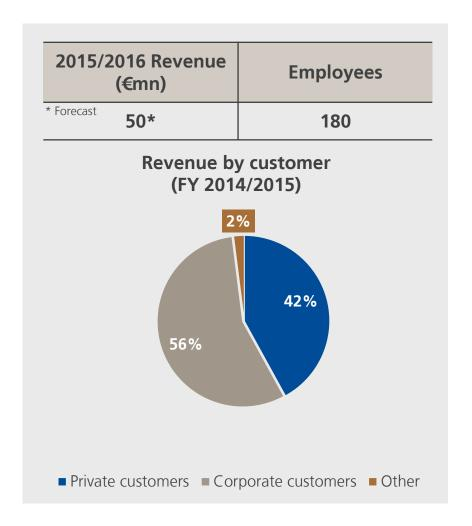
INEXIO INVESTMENT CASE & COMPANY DEVELOPMENT



Investment case:

- Rapid roll-out of proven business model
- Accelerate growth by add-on acquisitions

- Roll-out of infrastructure investments according to plan
- Strong current trading and continual growth in customer base



INFIANA INVESTMENT OVERVIEW



Business:

- Global leading developer & manufacturer of engineered plastic films, particularly siliconized and non-siliconized release liners; End-markets:
 - Hygiene/Healthcare
 - Building/Construction
 - Pressure-sensitive
- Global production footprint with sites in Germany, US, Brazil and Thailand
- Headquartered in Forchheim (Germany)

Ownership summary:

- Initial investment date: December 2014
- Investment share: 17.4% DBAG (€11.5mn)

- Corporate spin-off (Huhtamaki Group)
- MBO alongside DBAG Fund VI



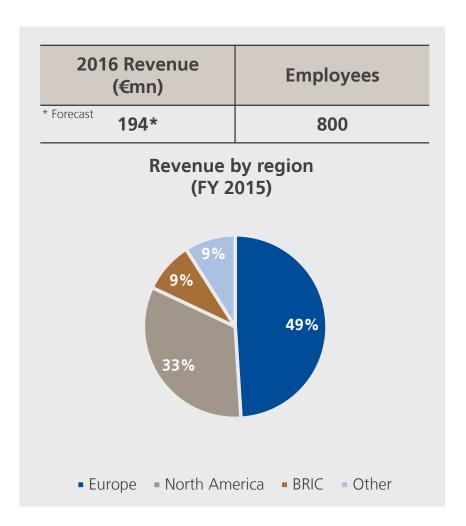
INFIANA INVESTMENT CASE & COMPANY DEVELOPMENT



Investment case:

- Exposure to attractive core markets
- Capacity expansion at existing sites
- Product innovations to increase share-ofwallet
- Explore add-on opportunities

- Infiana surpassed budget in financial year 2016
- Capacity bottlenecks will be eliminated through expenditure programme
- Strong US dollar is supporting volume growth in core markets



JCK INVESTMENT OVERVIEW



Business:

- Trading company for textiles, sportswear and other products
- Market-leading supplier to discount chains especially large supermarket operations
- Headquartered in Quakenbrück (Germany)

Ownership summary:

- Initial investment date: June 2015
- Investment share: 9.5% DBAG (€8.8mn)

- Acquisition of investment from AlpInvest Partners
- Expansion capital investment alongside DBAG ECF



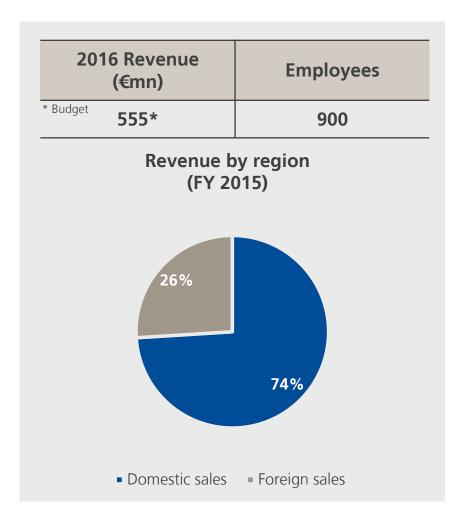
JCK INVESTMENT CASE & COMPANY DEVELOPMENT



Investment case:

- Solid core business with a stable customer base
- Attractive growth investment
- Increase revenue share of merchandising articles

- Strong growth within all business segments
- Revenue and earnings are expected to exceed prior year results



MAGEBA INVESTMENT OVERVIEW



Business:

- Leading global provider of structural bearings, expansion joints and other products and services for the infrastructure and building sector
- Headquartered in Bülach (Switzerland)

Ownership summary:

- Initial investment date: February 2016
- Investment share: 19.8% DBAG (€6.6mn)

- Share purchase and capital increase
- Expansion capital investment alongside DBAG FCF



MAGEBA INVESTMENT CASE & COMPANY DEVELOPMENT

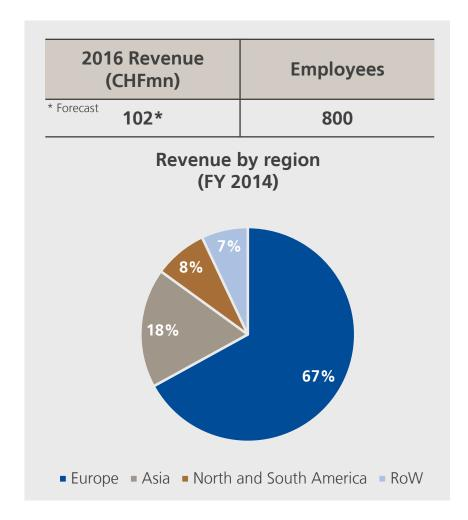


Investment case:

- Increase market penetration with existing product portfolio to support revenue growth
- Further internationalisation and development of new products
- Growth opportunities in protection of buildings from seismic forces of earthquakes

Development:

Attractive and growing niche market



NOVOPRESS INVESTMENT OVERVIEW



Business:

- Leading developer and manufacturer of tool systems for the sanitary, electrotechnical and construction industries
- Strong position in a niche market
- Headquartered in Neuss (Germany)

Ownership summary:

- Initial investment date: June 2015
- Investment share: 19.0% DBAG (€2.3mn)

- Acquisition of investment from AlpInvest Partners
- Expansion capital investment alongside DBAG ECF



NOVOPRESS INVESTMENT CASE & COMPANY DEVELOPMENT

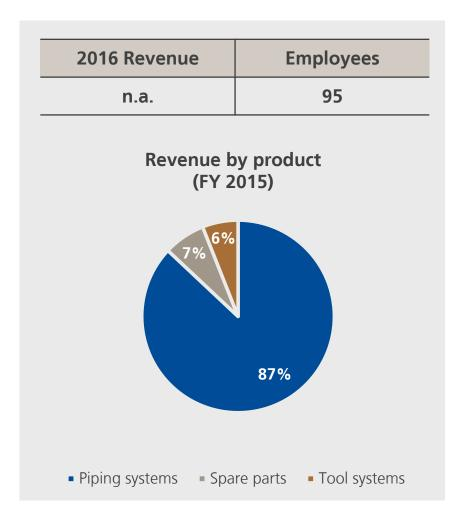


Investment case:

- Further expansion of the pipe connecting technology business
- Further internationalisation
- Attractive growth investment

Development:

Strong growth compared to budget and previous year



OECHSLER INVESTMENT OVERVIEW




Business:

- Leading producer of injection-moulded precision parts and electro-mechanical components
- Production sites in Europe (Germany, Romania), North America (Mexico) and Asia (China)
- Headquartered in Ansbach (Germany)

Ownership summary:

- Initial investment date: March 2015
- Investment share: 8.4% DBAG (€11.1mn)

- Share purchase
- Expansion capital investment alongside DBAG ECF



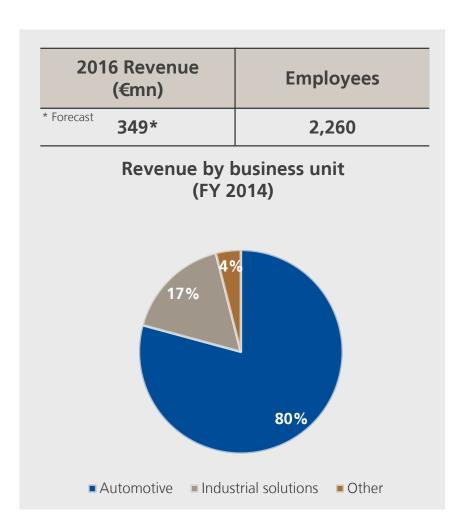
OECHSLER INVESTMENT CASE & COMPANY DEVELOPMENT



Investment case:

- New product development based on core technology
- Diversification of customer base
- Further market penetration with existing product portfolio
- Select add-on acquisitions to integrate value chain and/or add specific competencies

- Company is exhibiting above-budget growth
- Rise in revenue and earnings resulted from higher quantities of the company's core product



PFAUDLER INVESTMENT OVERVIEW



Business:

- Global market-leading manufacturer of glass-lined reactors and components for the chemical and pharmaceutical industries
- Provider of aftermarket parts and services based on its own products
- Operating 9 production sites in Europe (4),
 Americas (3) and Asia (2)
- Access to customers in all relevant regional markets

Ownership summary:

- Initial investment date: December 2014
- Investment share: 18.2% DBAG (€12.6mn)

- Corporate spin-off (National Oilwell Varco Inc.)
- MBO alongside DBAG Fund VI



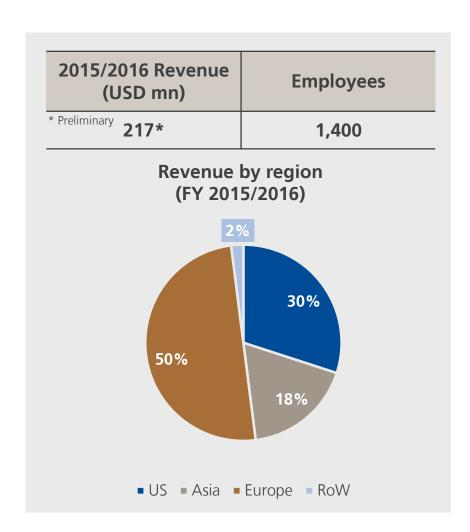
PFAUDLER INVESTMENT CASE & COMPANY DEVELOPMENT



Investment case:

- Optimisation of core business
- Expansion & improvement of the aftermarket business
- Shift from product to process/service orientation
- Follow-on investment in Montz (Aug. 2015)

- A changed and more difficult competitive environment, particularly in Europe, intensified the price pressure and, consequently, the cost pressure
- In line with developments, revenue and earnings are slightly below the previous year's level



PLANT SYSTEMS & SERVICES PSS GMBH INVESTMENT OVERVIEW



Business:

- Group of specialised companies that provide services for the energy and process industries, e.g. for power plants and chemical companies
- Headquartered in Bochum (Germany)

Ownership summary:

- Initial investment date: December 2012
- Investment share: 20.5% DBAG (€2.3mn)

Transaction:

Expansion capital investment,
 co-investment alongside DBAG ECF



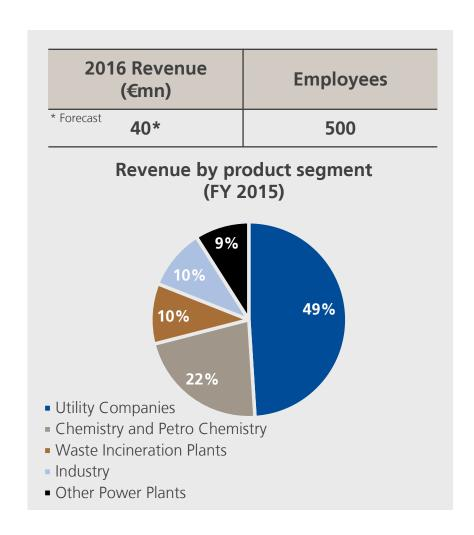
PLANT SYSTEMS & SERVICES PSS GMBH INVESTMENT CASE & COMPANY DEVELOPMENT



Investment case:

- Buy-and-build concept
- Conversion of PSS to more diversified and stable service business

- Management forecasts revenues to outperform budget, but earnings to be below budget due to underutilisation of capacity
- Measures to improve flexibility of the cost structure are evaluated
- Increased sales activities into new regions and with a broader sector focus have shown positive contribution



POLYTECH INVESTMENT OVERVIEW




Business:

- Manufacturer of silicone implants for plastic and reconstructive surgery
- Strong sales footprint in Germany, Western Europe and Brazil
- Headquartered in Dieburg (Germany)

Ownership summary:

- Initial investment date: October 2016
- Investment share: 17.6% DBAG (€12.4mn)

- Acquisition of investment from owner/founder
- MBO alongside DBAG Fund VI



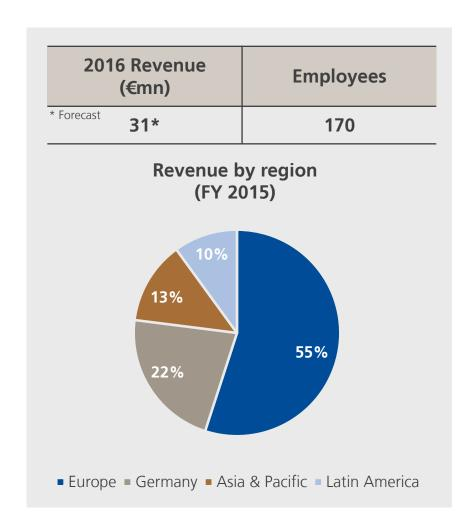
POLYTECH INVESTMENT CASE & COMPANY DEVELOPMENT



Investment case:

- Fast growing business in a growing market
- Strengthening market presence and gaining market share in established countries
- Further developing newly entered markets (e.g. China, Iran, Lebanon) and enter new markets

- High margin business model
- Superior reliability and high production standards ("Made in Germany")
- Company is capitalizing on most recent sales activities and additional CE certifications & approvals for new countries



PROXES INVESTMENT OVERVIEW



Business:

- Design and manufacturing of machines for food processing
- Market leader in processing of liquid and semi-liquid food with special expertise in systems engineering
- Headquartered in Hameln (Germany)

Ownership summary:

- Initial investment date: June 2013
- Investment share: 18.6% DBAG (€7.5mn)

- Corporate spin-off (IMA Group)
- MBO alongside DBAG Fund V



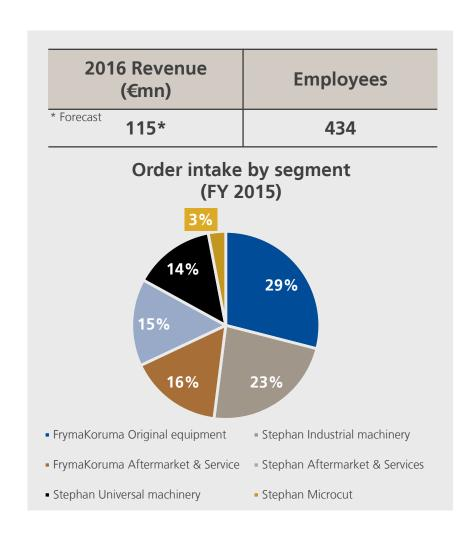
PROXES INVESTMENT CASE & COMPANY DEVELOPMENT



Investment case:

- Support of the buy & build strategy
- Establish and grow international sales network
- Expand aftermarket & service business
- Implement best practice in production,
 R&D and controlling
- Acquisition of FrymaKoruma from Romaco (Oct. 2014) as well as a follow-on investment in Terlet (June 2015)

- Newly created ProXES Group is well received by customers
- Business performance in excess of budget and prior year



R&M INTERNATIONAL INVESTMENT OVERVIEW



Business:

- Leading supplier of the maritime industry focusing of interior fittings of cruise ships and ferryboats
- Headquartered in Hamburg (Germany)

Ownership summary:

- Initial investment date: September 2016
- Investment share: 15.7% DBAG (€6.7mn)

- Share purchase
- Expansion capital investment alongside DBAG ECF



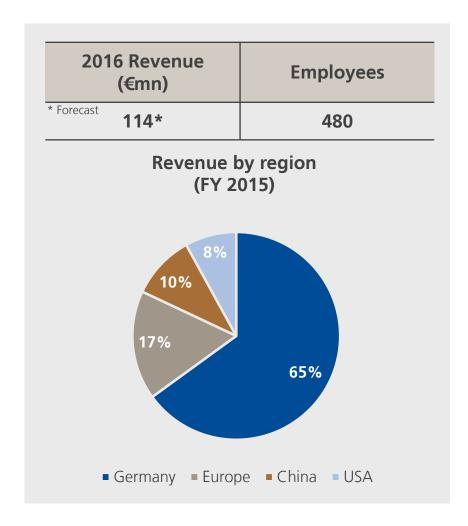
R&M INTERNATIONAL INVESTMENT CASE & COMPANY DEVELOPMENT



Investment case:

- Expansion of the business in existing markets
- Growth of service business re.
 maintenance and upgrading of cruise ships
- Further internationalisation to Northern Europe and China

- Well positioned company with a strong brand in fragmented competitive environment
- Growing end market cruise tourism



ROMACO INVESTMENT OVERVIEW



Business:

- Global supplier of packaging and processing technologies for the pharmaceutical industry
- Leading supplier in the mid-market segment focused on flexible machines with an attractive price-performance ratio for generics producers and contract packagers
- Headquartered in Karlsruhe (Germany)

Ownership summary:

- Initial investment date: April 2011
- Investment share: 18.7% DBAG (€9.9mn)

- Corporate spin-off (Robbins & Myers Inc.)
- MBO alongside DBAG Fund V



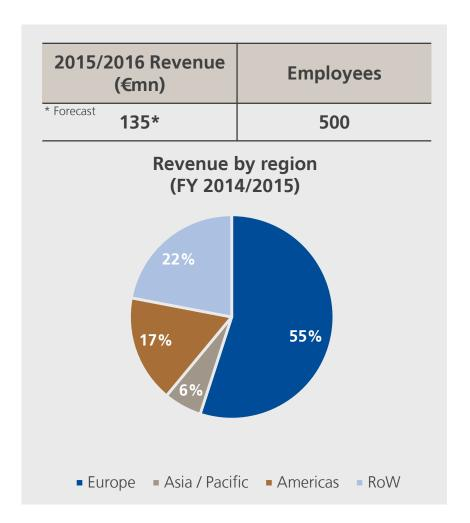
ROMACO INVESTMENT CASE & COMPANY DEVELOPMENT



Investment case:

- Implementation of buy & build "Full-Liner" concept
- Further operational improvements
- Sales and marketing improvements

- Completion of "Full-Liner" strategy well received by customers
- Company strengthened sales and marketing capacity
- Positive business trend in FY 2015/2016



SCHÜLERHILFE INVESTMENT OVERVIEW



Business:

- Provider of professional, classroom-based tutoring services to primary and secondary students in Germany and Austria
- #1 in Germany and Austria
- 1,069 sites, thereof 40% own centres and 60% franchise centres
- Headquartered in Gelsenkirchen (Germany)

Ownership summary:

- Initial investment date: October 2013
- Investment share: 15.3% DBAG (€2.5mn)

- Secondary buyout
- MBO alongside DBAG Fund VI



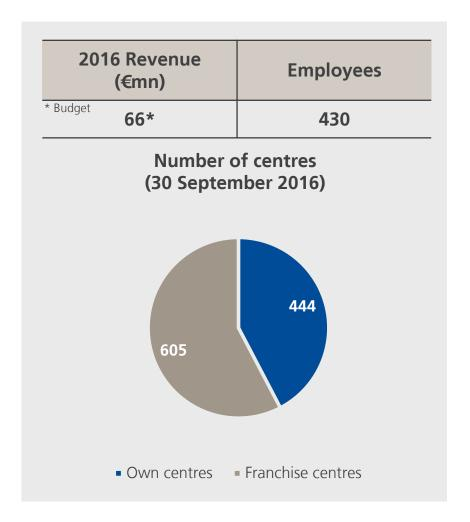
SCHÜLERHILFE INVESTMENT CASE & COMPANY DEVELOPMENT



Investment case:

- Growth number of students per centre
- Growth opening of new own centres
- Expansion of product offering
- Accelerate growth by add-on acquisitions

- Positive development continues for the first half of FY 2016
- Company continues to be highly cash generative



SILBITZ INVESTMENT OVERVIEW




Business:

- Operator of three iron foundries in:
 - Silbitz casting of various materials on an iron and steel basis in hand-moulded and automated machine-moulded processes
 - Zeitz focusing on wind energy systems
 - Košice casting of various materials with a high degree of individualisation
- Headquartered in Silbitz (Germany)

Ownership summary:

- Initial investment date: August 2015
- Investment share: 16.5% DBAG (€7.9mn)

- Secondary buyout
- MBO alongside DBAG Fund VI



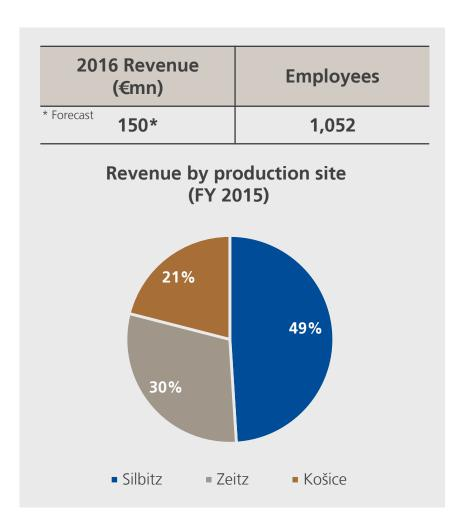
SILBITZ INVESTMENT CASE & COMPANY DEVELOPMENT



Investment case:

- Solid presence in an attractive industry
- Expand melting capacities in Zeitz to enable manufacturing of larger castings
- Strengthen the geographical presence
- Further operational improvements
- Explore add-on opportunities

- 2016 performance slightly below budget
- Revenue to slightly exceed that of the prior year, as expected
- Earnings fell short of last year's level due to decline in demand for high-grade castings



TELIO INVESTMENT OVERVIEW



Business:

- European market leader in inmate communication solutions for the corrections industry
- Develops, installs and operates communications and media systems in prisons
- Headquartered in Hamburg (Germany)

Ownership summary:

- Initial investment date: April 2016
- Investment share: 14.9% DBAG (€12.2mn)

- Acquisition of investment from family office
- MBO alongside DBAG Fund VI



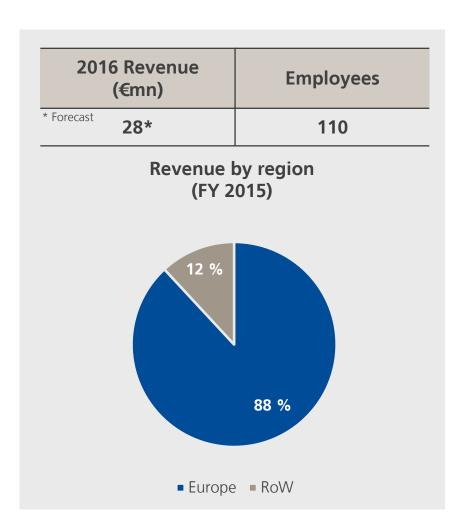
TELIO INVESTMENT CASE & COMPANY DEVELOPMENT



Investment case:

- Harvest identified upselling opportunities within existing markets
- Add further revenue streams by winning tenders in new markets and applying new products
- Accelerate growth by add-on acquisitions

- High margin business with value creation potential
- Market growth sustainably strong through internationalisation
- Performance marginally below budget, but above previous year



UNSER HEIMATBÄCKER (UHB) INVESTMENT OVERVIEW



Business:

- Bakery chain, > 400 outlets under the brands "Unser Heimatbäcker" and "Lila-Bäcker" as well as wholesale business, > 1,500 customers
- Market leader in its geographic area of operations, #5 in Germany
- Headquartered in Pasewalk (Germany)

Ownership summary:

- Initial investment date: May 2014
- Investment share: 12.6% DBAG (€10.1mn)

- Secondary buyout
- MBO alongside DBAG Fund VI



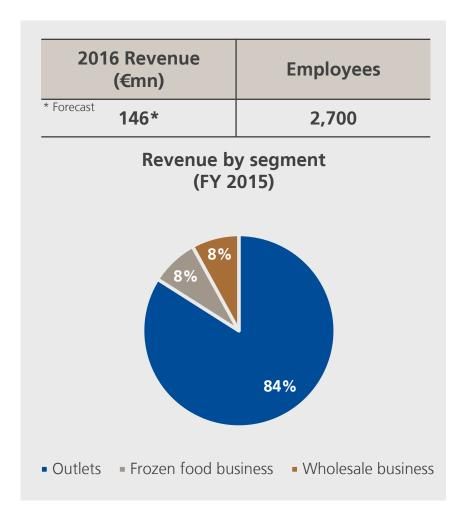
UNSER HEIMATBÄCKER (UHB) INVESTMENT CASE & COMPANY DEVELOPMENT



Investment case:

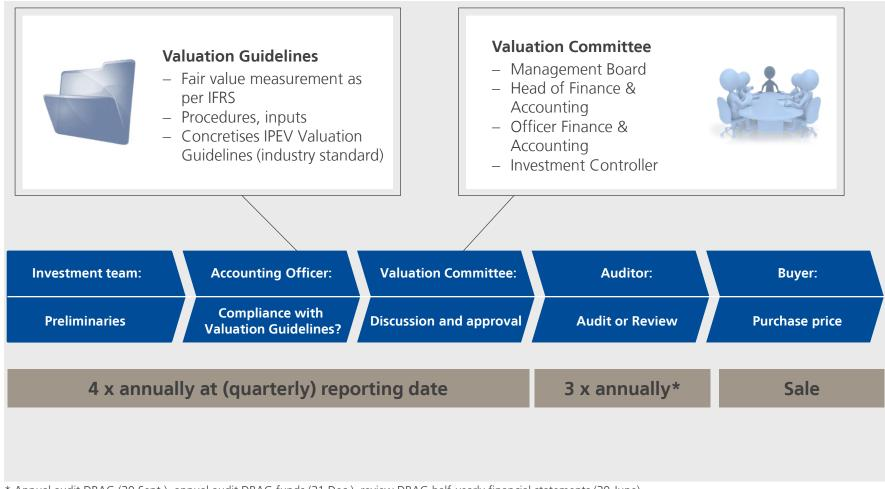
- Expansion of B-2-C business (outlets)
- Buy & build concept by further consolidations of the existing market or expansion of the regional footprint by the acquisition of competing bakery chains
- Expansion of the wholesale business

- Growth in FY 2015 driven by acquisition of "De Mäkelbörger" and organic growth
- Positive business performance in FY 2016



WORLDWIDE ACCEPTED VALUATION GUIDELINES FOR COMPANIES IN MULTI-STAGE PROCESS





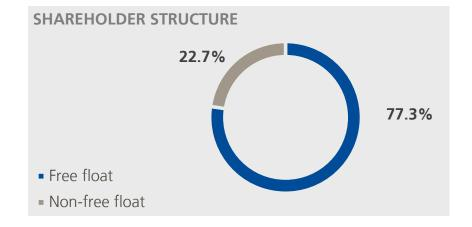
^{*} Annual audit DBAG (30 Sept.), annual audit DBAG funds (31 Dec.), review DBAG half-yearly financial statements (30 June)

DBAG SHARE SNAPSHOT



Analyst	Date	Rating	Target Price (€)
Baader-Helvea Equity Research, <i>Tim Dawson</i>	Dec. 2016	"Buy"	37.30
Bankhaus Lampe, Christoph Schlienkamp	Dec. 2016	"Buy"	36.50
Edison Research, <i>Gavin Wood</i>	Aug. 2016	For regulatory reasons neither recommendation, nor upside target	
HSBC Global Research, Thomas Teetz	Aug. 2016	"Hold"	30.50
J.P. Morgan Cazenove, Christopher Brown	Dec. 2016	"Underweight"	n.a.
Oddo Seydler Bank, <i>Dr Oliver Pucker</i>	Sep. 2016	"Buy"	32.00
Solventis Wertpapierhandelsbank, <i>Klaus Schlote/</i> <i>Ulf van Lengerich</i>	Mar. 2016	"Buy"	32.60
Warburg Research GmbH, <i>Marie-Thérèse Grübner</i>	Dec. 2016	"Hold"	33.50

Share	
Last price XETRA (€) as of 30.01.2016	33.59
Market Capitalisation (€mn)	505.3
Shares outstanding	15,043,994
Average daily trading volume XETRA (1 month)	18,101
Average daily trading volume XETRA (3 months)	15,931



As of 31 December 2016

FINANCIAL CALENDAR, CONTACT AND BASIC DATA



Financial calendar		
9.2.2017	Report on first quarter 2016/2017	
15.2.2017	Oddo Seydler Small & Mid Cap Conference, Frankfurt am Main	
22.2.2017	Annual General Meeting 2017, Frankfurt am Main	
27.2.2017	Dividend payment 2017	
28./29.3.2017	Bankhaus Lampe Deutschlandkonferenz, Baden-Baden	
9.5.2017	Report on second quarter 2016/2017	

Basic data	
Symbol	Reuters: DBAG.n Bloomberg: DBAN
ISIN code	DE000A1TNUT7
Listing	Prime Standard (FWB)
DBAG is member of LPEQ	www.LPEQ.com
Indices	S-Dax DAXsector All Financial Services LPX50, LPX Europe Stoxx Europe Private Equity 20



Contact

Thomas Franke
Head of Public Relations and
Investor Relations
Telephone: +49 69 95787-307
Mobile: +49 172 611 54 83

E-mail: IR@dbag.de

Deutsche Beteiligungs AG Börsenstraße 1 60313 Frankfurt am Main Germany www.dbag.de